

centro colorrectal para niños

CCN México y Latinoamérica

Dr. Alejandro Ruíz

Dra. María Zornoza

Dr. Porfirio Rivera



- Female, 18 years old
- DOB: 09.29.1998


- Perineal trauma (4 years old)
 - Colostomy
 - Severe pelvic soft tissues damage
 - Colostomy closure
 - Fecal soiling

Physical examination











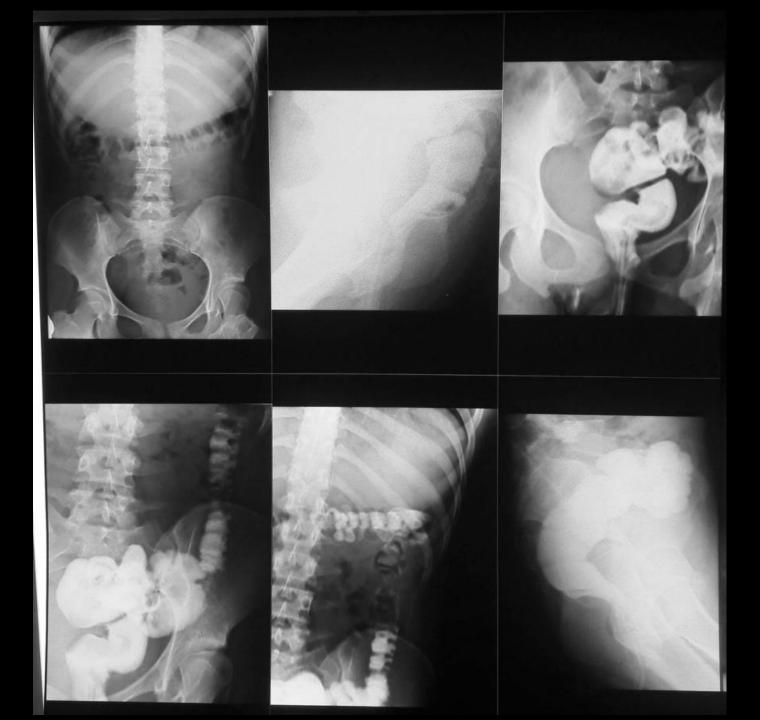
What is your diagnosis?

- 1. Normal
- 2. Pseudo-fecal incontinence
- 3. True fecal incontinence
- 4. Constipation

What studies would you order?



- 1. Colonoscopy
- 2. Sacral X-ray
- 3. Contrast enema
- 4. Manometry
- 5. Sacral X-ray + contrast enema





What is your plan of treatment?



- 1. Colostomy
- 2. Ileostomy
- 3. Malone
- 4. Bowel management program

Bowel management program



Enemas 300-30-20 Loperamide 2-2-2mg

Bowel management program



Successful for 4 months



Contents lists available at ScienceDirect

Journal of Pediatric Surgery





Operative Techniques

New surgical technique for creation of a continent appendicostomy: Invaginated appendicostomy

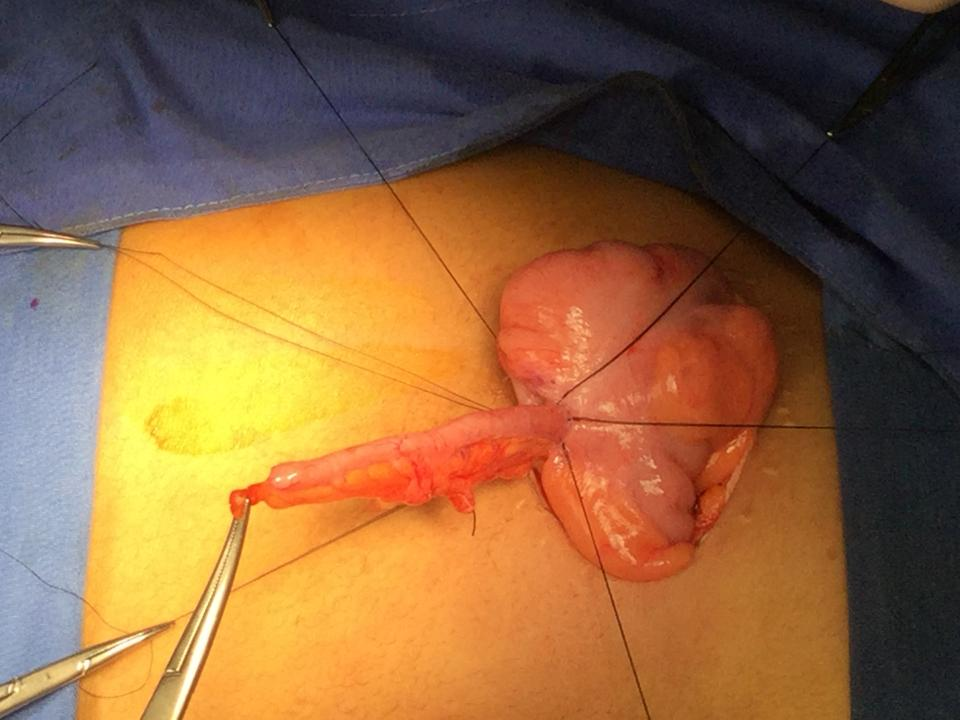
Maria Zornoza a,*, Alejandro Ruiz-Montañez a, Guillermo Victoria-Morales b, Luis De la Torre-Mondragón c

Centro Colorrectal para Niños de México, Hospital Ángeles Puebla, Avenida Kepler 2143-530, Puebla, Mexico, 72190

b Hospital para el Niño Poblano, Boulevard del Niño Poblano 5307, Puebla, Mexico 72190

^c Colorectal Center for Children's Hospital Pittsburgh of UPMC, Children's Hospital of Pittsburgh of UPMC, One Children's Hospital Drive 4401 Penn Avenue, Pittsburgh, PA 15224, USA









centro colorrectal para niños

Thank you very much