

#### **Complex Anorectal Malformation**

Luis Mauricio Figueroa Gutiérrez, Andrés Felipe Marín Giraldo, Juan Felipe Osorno Moncayo, Jorge Alexander Solarte Henao

Universidad del Valle, Cali Colombia

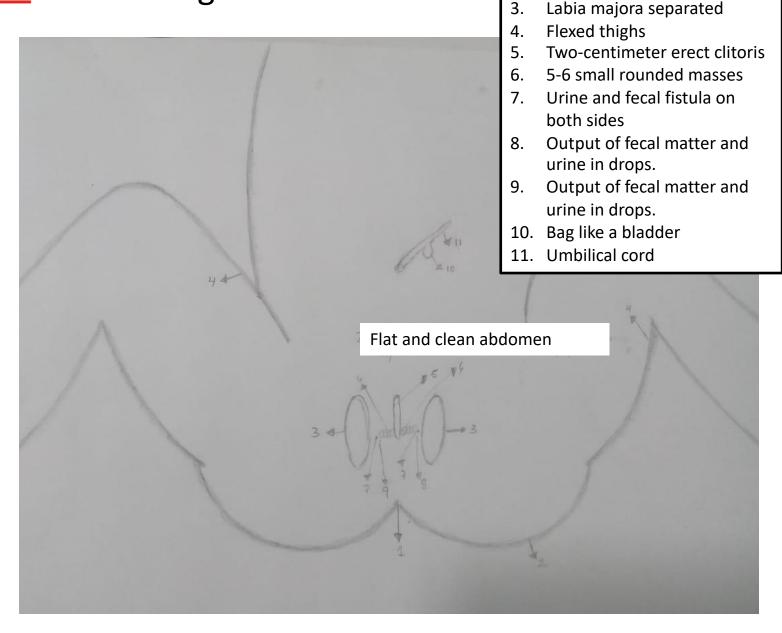
- Female patient
- 10 years 8 months



## Drawing of the mother

At birth (2009)

Postnatal surgery:
Colonic duplication,
bladder duplication,
vaginal duplication
Reconstruction:
anoplasty, bladder
duplication closure.



Imperforate anus

Nice rounded buttocks

#### What is her possible anomaly?

- 1. Complex Anorectal malformation
- 2. Cloaca
- Cloacal exsthrophy: Omphalocele, Exstrophy, Imperforated anus and Spinal defects (OEIS)
- 4. Covered Cloacal exstrophy
- 5. Bladder Exstrophy-Epispadias-Cloacal Exstrophy Complex (BEEC)
- 6. I don't known



### Immobilization for 4 weeks





## Post-operative result





At 5 months old: Rectal prolapse repair and Urethroplasty
At 9 months old: Ileostomy closure
At 5 years old: Osteotomy, external tutor,
urethroplasty, vaginoplasty



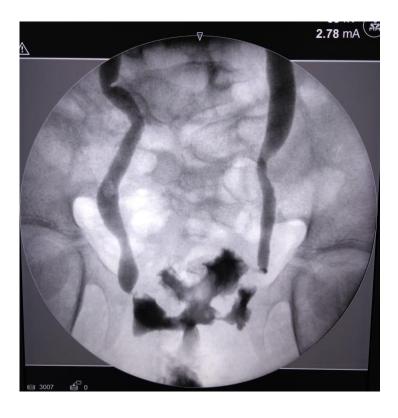
Which anormalities do you see at the image?



## 2018: Cystoscopy and Cystography

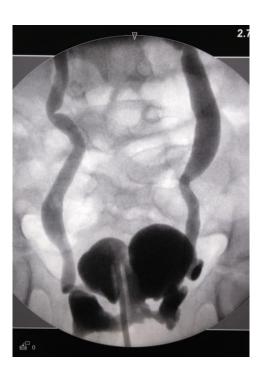






Cystoscopy and Cystography: Bladder and vagina with stones, small septum between bladder and two vaginas with cervix seen in each hemi-vagina, bilateral VUR grade four










May 16 2020







#### 2020





Fecal continent
Urinary incontinent
Tethered cord
Hidden dysraphism
Bilateral VUR (IV)
Bladder and vaginal
communication



## May 2020



Which anormalities do you see at the image?

# What procedure would you propose for reconstruction?

- a. Bladder augmentation and Mitrofanoff?
- b. Anorectoplasty and Malone procedure?
- c. Bladder augmentation, Mitrofanoff, bladder neck closure, bilateral ureteral reimplantation and Vaginoplasty?
- d. I don't know